Conversational Arabic Quick and Easy: Yemeni Arabic Dialect for Beginners

Welcome to the exciting world of conversational Arabic! In this comprehensive guide, we will delve into the Yemeni Arabic dialect, offering a practical and accessible approach for beginners. By the end of this article, you will have a solid foundation in the basics of Yemeni Arabic, enabling you to engage in everyday conversations with confidence.



Conversational Arabic Quick and Easy: Yemeni Arabic

Dialect by Yatir Nitzany

★★★★★★ 4.3 out of 5
Language : English
File size : 922 KB
Text-to-Speech : Enabled
Screen Reader : Supported
Enhanced typesetting: Enabled
Print length : 45 pages
Lending : Enabled



Why Learn Yemeni Arabic?

Yemeni Arabic is a fascinating dialect spoken by over 30 million people in Yemen and other parts of the Arabian Peninsula. It is known for its unique pronunciation, vocabulary, and grammatical structures that set it apart from other Arabic dialects.

Learning Yemeni Arabic offers several advantages:

- Enhanced communication with Yemenis: By understanding the Yemeni dialect, you can effectively communicate with locals, build relationships, and immerse yourself in their culture.
- Improved understanding of Arabic culture: Yemeni Arabic reflects the rich cultural heritage of Yemen, providing insights into the country's history, traditions, and way of life.
- Increased job opportunities: Proficiency in Yemeni Arabic can open up career opportunities in fields such as international business, diplomacy, and education.
- Personal enrichment: Learning a new language is an enriching experience that expands your horizons, improves your cognitive abilities, and fosters a greater appreciation for cultural diversity.

Getting Started

Before we dive into the specifics of Yemeni Arabic, let's establish a few essential principles:

- 1. **Listen actively:** Pay attention to how native speakers pronounce words and phrases. This will help you develop correct pronunciation and intonation.
- 2. **Practice regularly:** Consistency is key. Make time each day to practice speaking and listening to Yemeni Arabic.
- 3. **Don't be afraid to make mistakes:** Mistakes are a natural part of the learning process. Embrace them as opportunities for growth.
- 4. **Find a language partner:** Connecting with a native speaker or fellow learner can provide invaluable support and motivation.

5. **Immerse yourself in the language:** Surround yourself with Yemeni Arabic as much as possible through movies, music, and literature.

Greetings and Essential Phrases

Let's start with some basic greetings and essential phrases that will help you get started:

English	Yemeni Arabic
Hello (formal)	As-salamu alaykum
Hello (informal)	Salam
Good morning	Sabah al-khair
Good afternoon/evening	Masa al-khair
Good night	Laylah saidah
Thank you	Shukran
You're welcome	Afwan
Please	Min fadlik
Excuse me	Ma'dhrah
Yes	Na'am
No	La

Basic Grammar

To form basic sentences in Yemeni Arabic, you will need to understand the following grammatical concepts:

- Nouns: Nouns in Yemeni Arabic are either masculine or feminine and have singular and plural forms.
- Articles: The definite article "al-" is used before masculine nouns and
 "al-" is used before feminine nouns.
- Adjectives: Adjectives typically come after the noun they modify and agree in gender and number.
- Verbs: Verbs in Yemeni Arabic can be conjugated for tense, person, and gender.
- **Subject pronouns:** Subject pronouns are used to replace the subject of a sentence and agree in person and gender with the verb.

Common Phrases for Everyday Conversation

Now that we have covered the basics, let's explore some common phrases that will help you navigate everyday conversations:

English	Yemeni Arabic
My name is	Ismi
What is your name?	Sh ؛اسمك
Nice to meet you	Alhamdullilah ala mariftak

English	Yemeni Arabic
How are you?	Sh Kaif ؛ا
I'm fine, thank you	Ana بخیر، شکرًا
What's new?	Sh !في جديد
Nothing much	ما في شيء كثير
Where are you from?	من وین انت؟
I'm from	أنا من
What do you do for a living?	ش اللي بتشتغل فيه؟


Tips for Enhancing Your Yemeni Arabic Skills

To become proficient in Yemeni Arabic, consider the following tips:

- Use language learning apps: There are various apps available that can help you practice your listening, speaking, reading, and writing skills.
- Watch Yemeni movies and TV shows: Subtitled content can help you improve your comprehension and pronunciation.
- Read Yemeni newspapers and articles: This will expand your vocabulary and improve your understanding of grammar.
- Attend Yemeni cultural events: Immerse yourself in the language and culture by attending local festivals, gatherings, and workshops.

 Hire a tutor: A private tutor can provide personalized lessons tailored to your specific needs.

Congratulations on taking the first step towards learning Yemeni Arabic! By following the tips and resources provided in this guide, you are well on your way to mastering this fascinating dialect. Remember to stay consistent, embrace mistakes, and immerse yourself in the language as much as possible. With dedication and practice, you will soon be able to converse confidently in Yemeni Arabic and connect with the rich culture of Yemen.




Conversational Arabic Quick and Easy: Yemeni Arabic

Dialect by Yatir Nitzany

★★★★★ 4.3 out of 5
Language : English
File size : 922 KB
Text-to-Speech : Enabled
Screen Reader : Supported
Enhanced typesetting : Enabled

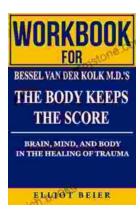
Print length : 45 pages
Lending : Enabled





Barn Find Road Trip: Unearthing Hidden Automotive Treasures

In the realm of automotive enthusiasts, there exists an almost mythical allure to the concept of barn finds - classic or unique cars that have been left...



Workbook for Bessel van der Kolk's "The Body Keeps the Score": A Comprehensive Guide to Healing Trauma through Mind-Body Integration

Trauma is a pervasive issue that affects millions of people worldwide. Bessel van der Kolk's groundbreaking book, "The Body Keeps the Score," has revolutionized our...