
# Figure Drawing Pose Reference Art Models Poses

Figure drawing is a fundamental skill for any artist. It allows you to understand the human form and to capture the movement and expression of the body. Figure drawing pose reference art models poses are a great way to improve your drawing skills. They can help you to see the human form in different ways and to experiment with different poses and angles.



## Art Models Edison038: Figure Drawing Pose Reference (Art Models Poses) by Q. David Bowers

★ ★ ★ ★ ★ 4.8 out of 5Language: EnglishFile size: 13047 KBText-to-Speech: EnabledScreen Reader: SupportedEnhanced typesetting: EnabledPrint length: 66 pagesLending: Enabled



There are many different ways to find figure drawing pose reference art models poses. You can find them online, in books, or in magazines. You can also hire a live model to pose for you. However, it is important to note that not all figure drawing pose reference art models poses are created equal. Some poses are more difficult to draw than others, and some poses may not be appropriate for all levels of artists.

When choosing a figure drawing pose reference art models pose, it is important to consider your skill level and your goals. If you are a beginner, it is best to start with simple poses that you can easily understand and draw. As you become more experienced, you can gradually move on to more complex poses.

It is also important to consider the purpose of your drawing. If you are drawing for fun, you can choose any pose that you like. However, if you are drawing for a specific purpose, such as a portrait or an illustration, you will need to choose a pose that is appropriate for your subject matter.

Once you have chosen a figure drawing pose reference art models pose, it is important to set up your drawing correctly. Make sure that you have a good light source and that your paper is at a comfortable angle. You should also take some time to warm up your hand and your arm before you start drawing.

When drawing a figure, it is important to start with the basic shapes of the body. Once you have the basic shapes in place, you can start to add details and shading. It is also important to pay attention to the proportions of the body and to the relationship between the different parts of the body.

Figure drawing can be a challenging but rewarding experience. By using figure drawing pose reference art models poses, you can improve your drawing skills and learn to capture the beauty and complexity of the human form.


#### **Tips for Using Figure Drawing Pose Reference Art Models Poses**

- Start with simple poses. As you become more experienced, you can gradually move on to more complex poses.
- Consider the purpose of your drawing. If you are drawing for fun, you can choose any pose that you like. However, if you are drawing for a specific purpose, such as a portrait or an illustration, you will need to choose a pose that is appropriate for your subject matter.
- Set up your drawing correctly. Make sure that you have a good light source and that your paper is at a comfortable angle. You should also take some time to warm up your hand and your arm before you start drawing.
- Start with the basic shapes of the body. Once you have the basic shapes in place, you can start to add details and shading. It is also important to pay attention to the proportions of the body and to the relationship between the different parts of the body.
- Practice regularly. The more you practice, the better you will become at figure drawing. Try to draw for at least 30 minutes each day.

### Resources for Finding Figure Drawing Pose Reference Art Models Poses

- Posemaniacs
- Quickposes
- Figuremodels
- Artstation
- DeviantArt


Figure drawing pose reference art models poses are a valuable resource for any artist who wants to improve their drawing skills. By using these poses, you can learn to see the human form in different ways and to capture the movement and expression of the body. With practice, you will be able to draw beautiful and realistic figures.



### **Art Models Edison038: Figure Drawing Pose Reference** (Art Models Poses) by Q. David Bowers

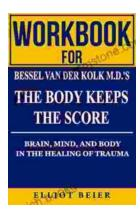
Language : English File size : 13047 KB Text-to-Speech : Enabled Screen Reader : Supported Enhanced typesetting: Enabled Print length : 66 pages : Enabled Lending





### **Barn Find Road Trip: Unearthing Hidden Automotive Treasures**

In the realm of automotive enthusiasts, there exists an almost mythical allure to the concept of barn finds - classic or unique cars that have been left...



### Workbook for Bessel van der Kolk's "The Body Keeps the Score": A Comprehensive Guide to Healing Trauma through Mind-Body Integration

Trauma is a pervasive issue that affects millions of people worldwide. Bessel van der Kolk's groundbreaking book, "The Body Keeps the Score," has revolutionized our...